
# Modern Systems Analysis and Design

8th Edition



Joseph S. Valacich Joey F. George



# Modern Systems Analysis and Design

8th Edition

Joseph S. Valacich

University of Arizona

Joey F. George Iowa State University



Boston Columbus Indianapolis New York San Francisco Amsterdam Cape Town Dubai London Madrid Milan Munich Paris Montréal Toronto Delhi Mexico City São Paulo Sydney Hong Kong Seoul Singapore Taipei Tokyo

Vice President, Business Publishing: Donna Battista		
Editor-in-Chief: Stephanie Wall		
Senior Sponsoring Editor: Neera Bhalla		
Acquisitions Editor: Samantha Lewis		
Program Manager: Emily Biberger		
Editorial Assistants: Olivia Vignone, Michael Campbell		
Vice President, Product Marketing: Maggie Moylan		
Director of Marketing, Digital Services		
and Products: Jeanette Koskinas		
Executive Field Marketing Manager: Adam Goldstein		

Field Marketing Manager: Lenny Ann Raper Product Marketing Assistant: Jessica Quazza Team Lead, Program Management: Ashley Santora Team Lead, Project Management: Jeff Holcomb Project Manager: Ilene Kahn Operations Specialist: Diane Peirano Creative Director: Blair Brown Art Director: Janet Slowik Vice President, Director of Digital Strategy and Assessment: Paul Gentile Manager of Learning Applications: Paul DeLuca Full-Service Project Management and Composition: George Jacob/Integra Interior Designer: Integra Software Services, Inc. Cover Designer: Integra Software Services, Inc. Cover Art: hunthomas/123rf Printer/Binder: RR Donnelley/Roanoke Cover Printer: Phoenix Color/Hagerstown

Microsoft and/or its respective suppliers make no representations about the suitability of the information contained in the documents and related graphics published as part of the services for any purpose. All such documents and related graphics are provided "as is" without warranty of any kind. Microsoft and/or its respective suppliers hereby disclaim all warranties and conditions with regard to this information, including all warranties and conditions of merchantability, whether express, implied or statutory, fitness for a particular purpose, title and non-infringement. In no event shall Microsoft and/or its respective suppliers be liable for any special, indirect or consequential damages or any damages whatsoever resulting from loss of use, data or profits, whether in an action of contract, negligence or other tortious action, arising out of or in connection with the use or performance of information available from the services.

The documents and related graphics contained herein could include technical inaccuracies or typographical errors. Changes are periodically added to the information herein. Microsoft and/or its respective suppliers may make improvements and/or changes in the product(s) and/or the program(s) described herein at any time. Partial screen shots may be viewed in full within the software version specified.

Microsoft<sup>®</sup> and Windows<sup>®</sup> are registered trademarks of the Microsoft Corporation in the U.S.A. and other countries. This book is not sponsored or endorsed by or affiliated with the Microsoft Corporation.

**Copyright © 2017, 2014, 2011 by Pearson Education, Inc.** or its affiliates. All Rights Reserved. Manufactured in the United States of America. This publication is protected by copyright, and permission should be obtained from the publisher prior to any prohibited reproduction, storage in a retrieval system, or transmission in any form or by any means, electronic, mechanical, photocopying, recording, or otherwise. For information regarding permissions, request forms, and the appropriate contacts within the Pearson Education Global Rights and Permissions department, please visit www.pearsoned.com/permissions/.

Acknowledgments of third-party content appear on the appropriate page within the text.

PEARSON and ALWAYS LEARNING are exclusive trademarks owned by Pearson Education, Inc. or its affiliates in the U.S. and/or other countries.

Unless otherwise indicated herein, any third-party trademarks, logos, or icons that may appear in this work are the property of their respective owners, and any references to third-party trademarks, logos, icons, or other trade dress are for demonstrative or descriptive purposes only. Such references are not intended to imply any sponsorship, endorsement, authorization, or promotion of Pearson's products by the owners of such marks, or any relationship between the owner and Pearson Education, Inc., or its affiliates, authors, licensees, or distributors.

#### Library of Congress Cataloging-in-Publication Data

Hoffer, Jeffrey A.

Modern systems analysis and design/Jeffrey A. Hoffer, University of Dayton, Joey F. George, Iowa State University, Joseph S. Valacich, University of Arizona.—Eighth edition.

pages cm Includes bibliographical references and index. ISBN-13: 978-0-13-420492-5 ISBN-10: 0-13-420492-1 1. System design. 2. System analysis. I. George, Joey F. II. Valacich, Joseph S., 1959– III. Title. QA76.9.S88H6197 2015 003—dc23

2015013648

 $10 \ 9 \ 8 \ 7 \ 6 \ 5 \ 4 \ 3 \ 2 \ 1$ 



ISBN 10: 0-13-420492-1 ISBN 13: 978-0-13-420492-5 To my mother, Mary Valacich. You are the best!

—Joe

To my mother, Loree George

—Joey

This page intentionally left blank

# **Brief Contents**

Preface xix

### **PART ONE** FOUNDATIONS FOR SYSTEMS DEVELOPMENT 1

- 1 The Systems Development Environment 3
- 2 The Origins of Software 26
- 3 Managing the Information Systems Project 44
  Appendix: Object-Oriented Analysis and Design: Project Management 78

### PART TWO PLANNING 85

- 4 Identifying and Selecting Systems Development Projects 87
- 5 Initiating and Planning Systems Development Projects 111

### PART THREE ANALYSIS 145

- 6 Determining System Requirements 147
- 7 Structuring System Process Requirements 182
  - Appendix 7A: Object-Oriented Analysis and Design: Use Cases 217
  - Appendix 7B: Object-Oriented Analysis and Design: Activity Diagrams 232
  - Appendix 7C: Object-Oriented Analysis and Design: Sequence Diagrams 237
  - Appendix 7D: Business Process Modeling 246
- 8 Structuring System Data Requirements 255

Appendix: Object-Oriented Analysis and Design: Object Modeling–Class Diagrams 290

### PART FOUR DESIGN 309

- 9 Designing Databases 311
- 10 Designing Forms and Reports 353
- 11 Designing Interfaces and Dialogues 381
- 12 Designing Distributed and Internet Systems 417

### PART FIVE IMPLEMENTATION AND MAINTENANCE 451

- 13 System Implementation 453
- 14 Maintaining Information Systems 486

GLOSSARY OF TERMS 504 GLOSSARY OF ACRONYMS 511 INDEX 512 This page intentionally left blank

# Contents

Preface xix

### PART ONE FOUNDATIONS FOR SYSTEMS DEVELOPMENT

### AN OVERVIEW OF PART ONE 2

## 1 The Systems Development Environment 3 Learning Objectives 3 Introduction 3 A Modern Approach to Systems Analysis and Design 5 Developing Information Systems and the Systems Development Life Cycle 6 A Specialized Systems Development Life Cycle 12 The Heart of the Systems Development Process 13 The Traditional Waterfall SDLC 15 Different Approaches to Improving Development 16 Case Tools 16 Agile Methodologies 17 eXtreme Programming 19 Object-Oriented Analysis and Design 20 Our Approach to Systems Development 22 Summary 23 Key Terms 23 Review Questions 24 Problems and Exercises 24Field Exercises 25 References 25

### 2 The Origins of Software 26

Learning Objectives 26 Introduction 26 Systems Acquisition 26 Outsourcing 27 Sources of Software 28 Choosing Off-the-Shelf Software 34 Validating Purchased Software Information 37 Reuse 37 Summary 40 Key Terms 40 Review Questions 41

Problems and Exercises 41

Field Exercises 41

References 41



BEC CASE: THE ORIGINS OF SOFTWARE 43 Case Questions 43

#### Managing the Information Systems Project 44 3

	Learning Objectives 44			
	Introduction 44			
PINE VALLEY	Pine Valley Furniture Company Background 44			
FURNITURE	Managing the Information Systems Project 46 Initiating a Project 50 Planning the Project 53 Executing the Project 58 Closing Down the Project 62			
	Representing and Scheduling Project Plans 63			
PINE VALLEY	Representing Project Plans 64 Calculating Expected Time Durations Using PERT 65 Constructing a Gantt Chart and Network Diagram at Pine Valley Furniture 66			
FURNITURE PINE VALLEY FURNITURE	Using Project Management Software 69 Establishing a Project Start Date 70 Entering Tasks and Assigning Task Relationships 70 Selecting a Scheduling Method to Review Project Reports 71			
	Summary 72			
	Key Terms 73			
	Review Questions 74			
	Problems and Exercises 74			
	Field Exercises 76			
	References 76			
Appendix: Object-Oriented Analysis and Design 78				
	Learning Objectives 78			
	Unique Characteristics of an OOSAD Project 78			
	Define the System as a Set of Components 78 Complete Hard Problems First 78			

Review Question 83 Problems and Exercises 83

Summary 83



BEC CASE: MANAGING THE INFORMATION SYSTEMS 84 Case Questions 84

Using Iterations to Manage the Project 80 Don't Plan Too Much Up Front 80

How Many and How Long Are Iterations? 81

Project Activity Focus Changes Over the Life of a Project 83

### PART TWO PLANNING

4

AN OVERVIEW OF PART TWO 86 Identifying and Selecting Systems Development Projects 87 Learning Objectives 87 Introduction 87 Identifying and Selecting Systems Development Projects 88 The Process of Identifying and Selecting IS Development Projects 89 Deliverables and Outcomes 93 Corporate and Information Systems Planning 94 Corporate Strategic Planning 95 Information Systems Planning 97 Electronic Commerce Applications: Identifying and Selecting Systems Development Projects 104 Internet Basics 104 Pine Valley Furniture WebStore 105 Summary 106 Key Terms 106 Review Questions 107

Problems and Exercises 107

Field Exercises 108

References 108



VALLEY FURNITURE

### BEC CASE: IDENTIFYING AND SELECTING SYSTEMS DEVELOPMENT PROJECTS 110 Case Questions 110

### 5 Initiating and Planning Systems Development Projects 111

Learning Objectives 111 Introduction 111 Initiating and Planning Systems Development Projects 111 The Process of Initiating and Planning Is Development Projects 112 Deliverables and Outcomes 113 Assessing Project Feasibility 114 Assessing Economic Feasibility 115 Assessing Technical Feasibility 123 Assessing Other Feasibility Concerns 126Building and Reviewing the Baseline Project Plan 127 Building the Baseline Project Plan 127 Reviewing the Baseline Project Plan 132 Electronic Commerce Applications: Initiating and Planning Systems Development Projects 137 Initiating and Planning Systems Development Projects for Pine Valley Furniture's WebStore 137 Summary 139 Key Terms 139

Review Questions 140 Problems and Exercises 140 Field Exercises 141

References 141



6

BEC CASE: INITIATING AND PLANNING SYSTEMS DEVELOPMENT PROJECTS 143 Case Questions 143

## PART THREE ANALYSIS

### AN OVERVIEW OF PART THREE 146 **Determining System Requirements** 147 Learning Objectives 147 Introduction 147 Performing Requirements Determination 147 The Process of Determining Requirements 148 Deliverables and Outcomes 149 Traditional Methods for Determining Requirements 150 Interviewing and Listening 150 Interviewing Groups 154 Directly Observing Users 155 Analyzing Procedures and Other Documents 156 Contemporary Methods for Determining System Requirements 161 Joint Application Design 162 Using Prototyping During Requirements Determination 165 Radical Methods for Determining System Requirements 167 Identifying Processes to Reengineer 168 Disruptive Technologies 168 Requirements Determination Using Agile Methodologies 169 Continual User Involvement 169 Agile Usage-Centered Design 170 The Planning Game from eXtreme Programming 171 Electronic Commerce Applications: Determining System Requirements 173 Determining System Requirements for Pine Valley Furniture's WebStore 173 Summary 176 Key Terms 176 Review Questions 177 Problems and Exercises 177 Field Exercises 178 References 179



### 7 **Structuring System Process Requirements** 182 Learning Objectives 182 Introduction 182 Process Modeling 182 Modeling a System's Process for Structured Analysis 183 Deliverables and Outcomes 183 Data Flow Diagramming Mechanics 184Definitions and Symbols 184 Developing DFDs: An Example 186 Data Flow Diagramming Rules 189 Decomposition of DFDs 190 Balancing DFDs 193 An Example DFD 195 Using Data Flow Diagramming in the Analysis Process 198 Guidelines for Drawing DFDs 198 Using DFDs as Analysis Tools 200 Using DFDs in Business Process Reengineering 201 Modeling Logic With Decision Tables 203Electronic Commerce Application: Process Modeling Using Data Flow Diagrams 206 Process Modeling for Pine Valley Furniture's WebStore 207 Summary 208 Key Terms 209 Review Questions 210 Problems and Exercises 210 Field Exercises 216 References 216 Appendix 7A Object-Oriented Analysis and Design: Use Cases 217 Learning Objectives 217 Introduction 217 Use Cases 217 What Is a Use Case? 217 Use Case Diagrams 218 Definitions and Symbols 219 Written Use Cases 222 Level 223 The Rest of the Template 223 Electronic Commerce Application: Process Modeling Using Use Cases 225 Writing Use Cases for Pine Valley Furniture's Webstore 227 Summary 230 Key Terms 230 Review Questions 230 Problems and Exercises 230Field Exercise 231

References 231

### xii

CONTENTS		
Appendix 7B:	Object-Oriented Analysis and Design: Activity Diagrams 22 Learning Objectives 232 Introduction 232 When to Use an Activity Diagram 235 Problems and Exercises 235 Reference 236	232
Appendix 7C:	Object-Oriented Analysis and Design 237	
	Learning Objectives 237	
	Introduction 237	
	Dynamic Modeling: Sequence Diagrams 237	
	Designing a Use Case with a Sequence Diagram 239	
	A Sequence Diagram for Hoosier Burger 242	
	Summary 244	
	Key Terms 244	
	Review Questions 244	
	Problems and Exercises 244	
	Field Exercise 245	
	References 245	
Appendix 7D:	Business Process Modeling 246	
	Learning Objective 246	
	Introduction 246	
	Basic Notation 246	
	Business Process Example 250	

BEC CASE: STRUCTURING SYSTEM PROCESS REQUIREMENTS 253 Case Questions 254

#### Structuring System Data Requirements 255 8

Summary 251 Key Terms 251

Review Questions 251

Field Exercises 252 References 252

Problems and Exercises 251

Learning Objectives 255 Introduction 255 Conceptual Data Modeling 256

The Conceptual Data Modeling Process 257 Deliverables and Outcomes 258

Gathering Information for Conceptual Data Modeling 259

Introduction to E-R Modeling 261
Entities 261
Attributes 263
Candidate Keys and Identifiers 264 Other Attribute Types 265
Other Attribute Types 265 Relationships 266
Conceptual Data Modeling and the E-R Model 267
Degree of a Relationship 268
Cardinalities in Relationships 270
Naming and Defining Relationships 271
Associative Entities 272
Summary of Conceptual Data Modeling with E-R Diagrams 274
Representing Supertypes and Subtypes 274
Business Rules 275
Domains 276
Triggering Operations 278
Role of Packaged Conceptual Data Models: Database Patterns 279
Universal Data Models 279
Industry-Specific Data Models 279 Benefits of Database Patterns and Packaged Data Models 279
C C
Electronic Commerce Application: Conceptual Data Modeling 280
Conceptual Data Modeling for Pine Valley Furniture's WebStore 280
Summary 284
Key Terms 284
Review Questions 285
Problems and Exercises 286
Field Exercises 288
References 289

PINE VALLEY FURNITURE

Appendix: Object-Oriented Analysis and Design: Object Modelling—Class Diagrams 290

Learning Objectives 290 Introduction 290 Representing Objects and Classes 290 Types of Operations 291 Representing Associations 292 Representing Associative Classes 294 Representing Stereotypes for Attributes 295 Representing Generalization 295 Representing Aggregation 298 An Example of Conceptual Data Modeling at Hoosier Burger 299 Summary 302 Key Terms 302 Review Questions 303 Problems and Exercises 303 References 304



BEC CASE: STRUCTURING SYSTEM DATA REQUIREMENTS 305 Case Questions 306

## PART FOUR DESIGN

AN OVERVIEW OF PART FOUR 310

### 9 **Designing Databases** 311 Learning Objectives 311 Introduction 311 Database Design 311 The Process of Database Design 312 Deliverables and Outcomes 314 The Relational Database Model 317 Well-Structured Relations 317 Normalization 318 Rules of Normalization 319 Functional Dependence and Primary Keys 319 Second Normal Form 320 Third Normal Form 320 Transforming E-R Diagrams Into Relations 321 Represent Entities 322 Represent Relationships 322 Summary of Transforming E-R Diagrams to Relations 326 Merging Relations 326 An Example of Merging Relations 326 View Integration Problems 327 Logical Database Design for Hoosier Burger 328 Physical File and Database Design 331 Designing Fields 331 Choosing Data Types 332 Controlling Data Integrity 333 Designing Physical Tables 334 Arranging Table Rows 337 Designing Controls for Files 341 Physical Database Design for Hoosier Burger 342 Electronic Commerce Application: Designing Databases 343 ALLEY Designing Databases for Pine Valley Furniture's WebStore 344 Summary 346 Key Terms 347 Review Questions 348 Problems and Exercises 348 Field Exercises 349

References 350



BEC CASE: DESIGNING DATABASES 351 Case Questions 352

### 10 Designing Forms and Reports 353

Learning Objectives 353

Introduction 353

Designing Forms and Reports 353 The Process of Designing Forms and Reports 355 Deliverables and Outcomes 356

### Formatting Forms and Reports 360

General Formatting Guidelines360Highlighting Information362Color versus No Color364Displaying Text365Designing Tables and Lists365Paper versus Electronic Reports369

Assessing Usability 371 Usability Success Factors 371 Measures of Usability 372

• PINE • VALLEY • FURNITURE

Electronic Commerce Applications: Designing Forms and Reports for Pine Valley Furniture's Webstore 373 General Guidelines 373 Designing Forms and Reports at Pine Valley Furniture 373 Lightweight Graphics 374 Forms and Data Integrity Rules 374 Stylesheet-Based HTML 375

Summary 375

Key Terms 376

Review Questions 376

Problems and Exercises 377

Field Exercises 377

References 378



BEC CASE: DESIGNING FORMS AND REPORTS 379 Case Questions 379

### 11 Designing Interfaces and Dialogues 381

Learning Objectives 381 Introduction 381 Designing Interfaces and Dialogues 381 The Process of Designing Interfaces and Dialogues 381 Deliverables and Outcomes 382

Interaction Methods and Devices 382 Methods of Interacting 382 Hardware Options for System Interaction 390 PINE VALLEY FURNITURE

Designing Interfaces 392
Designing Layouts 392
Structuring Data Entry 395
Controlling Data Input 397
Providing Feedback 398
Providing Help 400
Designing Dialogues 403
Designing the Dialogue Sequence 404
Building Prototypes and Assessing Usability 405
Designing Interfaces and Dialogues in Graphical Environments 407
Graphical Interface Design Issues 407
Dialogue Design Issues in a Graphical Environment 409
Electronic Commerce Application: Designing Interfaces and Dialogues for Pine Valley
Furniture's Webstore 409
General Guidelines 410
Designing Interfaces and Dialogues at Pine Valley Furniture 411
Menu-Driven Navigation with Cookie Crumbs 411
Summary 412
Key Terms 412
Review Questions 413
Problems and Exercises 413
Field Exercises 414
References 414



### BEC CASE: DESIGNING INTERFACES AND DIALOGUES 415 Case Questions 416

### 12 Designing Distributed and Internet Systems 417

Learning Objectives 417Introduction 417 Designing Distributed and Internet Systems 417 The Process of Designing Distributed and Internet Systems 417 Deliverables and Outcomes 418 Designing LAN and Client/Server Systems 419 Designing Systems for LANs 419 Designing Systems for a Client/Server Architecture 421 Cloud Computing 425 What Is Cloud Computing? 425 Managing the Cloud 429 Service-Oriented Architecture 432 Web Services 433 Designing Internet Systems 434 Internet Design Fundamentals 435 Site Consistency 436 Design Issues Related to Site Management 438



Electronic Commerce Application: Designing a Distributed Advertisement Server
 for Pine Valley Furniture's Webstore 441

 Advertising on Pine Valley Furniture's WebStore 441
 Designing the Advertising Component 442
 Designing the Management Reporting Component 443

 Summary 444
 Key Terms 444
 Review Questions 446
 Problems and Exercises 446
 Field Exercises 447
 References 448



BEC CASE: DESIGNING DISTRIBUTED AND INTERNET SYSTEMS 449 Case Questions 449

### PART FIVE IMPLEMENTATION AND MAINTENANCE

### AN OVERVIEW OF PART FIVE 452

### 13 System Implementation 453

Learning Objectives 453 Introduction 453 System Implementation 454 Coding, Testing, and Installation Processes 455 Deliverables and Outcomes from Coding, Testing, and Installation 455 Deliverables and Outcomes from Documenting the System, Training Users, and Supporting Users 457 Software Application Testing 457 Seven Different Types of Tests 458 The Testing Process 461 Combining Coding and Testing 463 Acceptance Testing by Users 463 Installation 464 Direct Installation 464 Parallel Installation 465 Single-Location Installation 466 Phased Installation 466 Planning Installation 467 Documenting the System 468User Documentation 468 Training and Supporting Users 470 Training Information Systems Users 470 Supporting Information Systems Users 471 Support Issues for the Analyst to Consider 473

### **XVIII** CONTENTS

Organizational Issues in Systems Implementation 474 Why Implementation Sometimes Fails 475 Security Issues 477 Electronic Commerce Application: System Implementation and Operation for Pine Valley Furniture's Webstore 478 Developing Test Cases for the WebStore 478 Alpha and Beta Testing the WebStore 480 WebStore Installation 480 Project Closedown 481 Summary 481 Key Terms 482 Review Questions 483 Problems and Exercises 483 Field Exercises 484

References 484



PINE VALLEY FURNITURE BEC CASE: SYSTEM IMPLEMENTATION 485 Case Questions 485

### 14 Maintaining Information Systems 486

Learning Objectives 486
Introduction 486
Maintaining Information Systems 486 The Process of Maintaining Information Systems 487 Deliverables and Outcomes 488
Conducting Systems Maintenance 489 Types of Maintenance 489 The Cost of Maintenance 490 Managing Maintenance 492 Role of Automated Development Tools in Maintenance 497
Website Maintenance 497
Electronic Commerce Application: Maintaining an Information System for Pine Valley Furniture's Webstore 499 Maintaining Pine Valley Furniture's WebStore 499 Cannot Find Server 499
Summary 500
Key Terms 501
Review Questions 502
Problems and Exercises 502
Field Exercises 502
References 503
GLOSSARY OF TERMS 504
GLOSSARY OF ACRONYMS 511
INDEX 512

# Preface

## DESCRIPTION

*Modern Systems Analysis and Design*, Eighth Edition, covers the concepts, skills, methodologies, techniques, tools, and perspectives essential for systems analysts to successfully develop information systems. The primary target audience is upper-division undergraduates in a management information systems (MIS) or computer information systems curriculum; a secondary target audience is MIS majors in MBA and MS programs. Although not explicitly written for the junior college and professional development markets, this book can also be used by these programs.

We have over 55 years of combined teaching experience in systems analysis and design and have used that experience to create this newest edition of *Modern Systems Analysis and Design*. We provide a clear presentation of the concepts, skills, and techniques that students need to become effective systems analysts who work with others to create information systems for businesses. We use the systems development life cycle (SDLC) model as an organizing tool throughout the book to provide students with a strong conceptual and systematic framework. The SDLC in this edition has five phases and a circular design.

With this text, we assume that students have taken an introductory course on computer systems and have experience designing programs in at least one programming language. We review basic system principles for those students who have not been exposed to the material on which systems development methods are based. We also assume that students have a solid background in computing literacy and a general understanding of the core elements of a business, including basic terms associated with the production, marketing, finance, and accounting functions.

### NEW TO THE EIGHTH EDITION

The following features are new to the Eighth Edition:

- *New material.* To keep up with the changing environment for systems development, Chapter 12 has undergone a complete and thorough revision. While cloud computing is introduced in Chapter 2, it is given extensive coverage in the revised Chapter 12. Service-oriented architecture has been reintroduced to the book in the version of Chapter 12. Other new material includes expansions of two of the appendices to Chapter 7. The appendices on activity diagrams and on Business Process Management Notation now include additional text and figures. Throughout the book figures, tables, and related content have been updated and refreshed.
- Updated content. Throughout the book, the content in each chapter has been updated where appropriate. We have expanded our coverage of multiple topics in Chapter 2. Examples of updates in other chapters include revising the information on the information services (IS)/information technology job market in Chapter 1. Another example is Chapter 13, where we have updated and extended the section on information systems security. All screenshots come from current versions of leading software products. We have also made a special effort to update our reference lists, purging out-of-date material and including current references.

- *Dropped material.* In our efforts to keep the book current and to streamline it, the coverage of some things was dropped from this edition. Chapter 1 no longer includes Rapid Application Development. Chapter 12 no longer covers data warehouses or data marts. Chapter 13 no longer includes a section on Electronic Performance Support Systems.
- *Organization.* We have retained the organization of the book first introduced in the Sixth Edition. We have 14 chapters and 6 appendices. The first appendix follows Chapter 1. Four appendices follow Chapter 7, including the new one on business process modeling. The sixth appendix follows Chapter 8. This streamlined organization worked well in the Sixth and Seventh Editions, so we decided to continue with it.
- Approach to presentation of object-oriented material. We retain our approach to object-orientation (OO) from the last edition. Brief appendices related to the object-oriented approach continue to appear immediately after related chapters. The OO appendices appear as follows: Chapter 3 features a special OO section on IS project management. Chapter 7 now has three OO appendices: one on use cases; one on sequence diagrams; and one about activity diagrams. (The fourth appendix to Chapter 7 is about Business Process Management Notation, which is not part of UML, although it is governed by the Object Management Group (OMG).) Chapter 8 has a special section on object-oriented database design. The rationale for this organization is the same as in the past: to cleanly separate out structured and object-oriented approaches so that instructors not teaching OO can bypass it. On the other hand, instructors who want to expose their students to object-orientation can now do so with minimal effort devoted to finding the relevant OO material.
- Updated illustrations of technology. Screen captures have been updated throughout the text to show examples using the latest versions of programming and Internet development environments (including the latest versions of.NET, Visio, and Microsoft Office) and user interface designs. Many references to websites are provided for students to stay current with technology trends that affect the analysis and design of information systems.

### Themes of Modern Systems Analysis and Design

- 1. Systems development is firmly rooted in an organizational context. The successful systems analyst requires a broad understanding of organizations, organizational culture, and organizational operations.
- 2. Systems development is a practical field. Coverage of current practices as well as accepted concepts and principles is essential in a textbook.
- 3. Systems development is a profession. Standards of practice, a sense of continuing personal development, ethics, and a respect for and collaboration with the work of others are general themes in the textbook.
- 4. Systems development has significantly changed with the explosive growth in databases, data-driven systems architectures, rapid development, the Internet, and Agile Methodologies. Systems development and database management can be and should be taught in a highly coordinated fashion. The text is compatible with the Hoffer, Ramesh, and Topi database text, *Modern Database Management*, Eleventh Edition, also published by Pearson. The proper linking of these two textbooks is a strategic opportunity to meet the needs of the IS academic field.

5. Success in systems analysis and design requires not only skills in methodologies and techniques, but also project management skills for managing time, resources, and risks. Thus, learning systems analysis and design requires a thorough understanding of the process as well as the techniques and deliverables of the profession.

Given these themes, this textbook emphasizes the following:

- A business, rather than a technology, perspective
- The role, responsibilities, and mind-set of the systems analyst as well as the systems project manager, rather than those of the programmer or business manager
- The methods and principles of systems development, rather than the specific tools or tool-related skills of the field

### DISTINCTIVE FEATURES

The following are some of the distinctive features of *Modern Systems Analysis and Design*:

- 1. This book is organized in parallel to the Hoffer, Ramesh, and Topi database text, *Modern Database Management*, Twelfth Edition (2016), which will facilitate consistency of frameworks, definitions, methods, examples, and notations to better support systems analysis and design and database courses adopting both texts. Even with the strategic compatibilities between this text and *Modern Database Management*, each of these books is designed to stand alone as a market leader.
- 2. The grounding of systems development in the typical architecture for systems in modern organizations, including database management and web-based systems.
- 3. A clear linkage of all dimensions of systems description and modeling—process, decision, and data modeling—into a comprehensive and compatible set of systems analysis and design approaches. Such a broad coverage is necessary so that students understand the advanced capabilities of the many systems development methodologies and tools that are automatically generating a large percentage of code from design specifications.
- 4. Extensive coverage of oral and written communication skills, including systems documentation, project management, team management, and a variety of systems development and acquisition strategies (e.g., life cycle, prototyping, object orientation, Joint Application Development [JAD], systems reengineering, and Agile Methodologies).
- 5. Consideration of standards for the methodologies of systems analysis and the platforms on which systems are designed.
- 6. Discussion of systems development and implementation within the context of change management, conversion strategies, and organizational factors in systems acceptance.
- 7. Careful attention to human factors in systems design that emphasize usability in both character-based and graphical user interface situations.
- 8. Visual development products are illustrated and the current limitations technologies are highlighted.
- 9. The text includes a separate chapter on systems maintenance. Given the type of job many graduates first accept and the large installed base of systems, this chapter covers an important and often neglected topic in systems analysis and design texts.

### PEDAGOGICAL FEATURES

The pedagogical features of *Modern Systems Analysis and Design* reinforce and apply the key content of the book.

### Three Illustrative Fictional Cases

The text features three fictional cases, described below.

*Pine Valley Furniture (PVF):* In addition to demonstrating an electronic businessto-consumer shopping website, several other systems development activities from PVF are used to illustrate key points. PVF is introduced in Chapter 3 and revisited throughout the book. As key systems development life cycle concepts are presented, they are applied and illustrated with this descriptive case. For example, in Chapter 5 we explore how PVF plans a development project for a customer tracking system. A margin icon identifies the location of the case segments.

PINE VALLEY

FURNITURE



*Hoosier Burger (HB):* This second illustrative case is introduced in Chapter 7 and revisited throughout the book. HB is a fictional fast-food restaurant in Bloomington, Indiana. We use this case to illustrate how analysts would develop and implement an automated food-ordering system. A margin icon identifies the location of the case segments.

*Petrie Electronics:* This fictional retail electronics company is used as an extended project case at the end of 12 of the 14 chapters, beginning with Chapter 2. Designed to bring the chapter concepts to life, this case illustrates how a company initiates, plans, models, designs, and implements a customer loyalty system. Discussion questions are included to promote critical thinking and class participation. Suggested solutions to the discussion questions are provided in the Instructor's Manual.

### End-of-Chapter Material

We developed an extensive selection of end-of-chapter materials that are designed to accommodate various learning and teaching styles.

- *Chapter Summary.* Reviews the major topics of the chapter and previews the connection of the current chapter with future ones.
- *Key Terms.* Designed as a self-test feature, students match each key term in the chapter with a definition.
- Review Questions. Test students' understanding of key concepts.
- *Problems and Exercises.* Test students' analytical skills and require them to apply key concepts.
- *Field Exercises.* Give students the opportunity to explore the practice of systems analysis and design in organizations.
- *Margin Term Definitions*. Each key term and its definition appear in the margin. Glossaries of terms and acronyms appear at the back of the book.
- *References.* References are located at the end of each chapter. The total number of references in this text amounts to over 100 books, journals, and websites that can provide students and faculty with additional coverage of topics.

### USING THIS TEXT

As stated earlier, this book is intended for mainstream systems analysis and design courses. It may be used in a one-semester course on systems analysis and design or over two quarters (first in a systems analysis and then in a systems design course). Because this book text parallels *Modern Database Management*, chapters from this book and from *Modern Database Management* can be used in various sequences suitable for your curriculum. The book will be adopted typically in business schools or departments, not in computer science programs. Applied computer science or computer technology programs may also adopt the book.

The typical faculty member who will find this book most interesting is someone who

- has a practical, rather than technical or theoretical, orientation;
- has an understanding of databases and the systems that use databases; and
- uses practical projects and exercises in their courses.

More specifically, academic programs that are trying to better relate their systems analysis and design and database courses as part of a comprehensive understanding of systems development will be especially attracted to this book.

The outline of the book generally follows the systems development life cycle, which allows for a logical progression of topics; however, it emphasizes that various approaches (e.g., prototyping and iterative development) are also used, so what appears to be a logical progression often is a more cyclic process. Part One provides an overview of systems development and previews the remainder of the book. Part One also introduces students to the many sources of software that they can draw on to build their systems and to manage projects. The remaining four parts provide thorough coverage of the five phases of a generic systems development life cycle, interspersing coverage of alternatives to the SDLC as appropriate. Some chapters may be skipped depending on the orientation of the instructor or the students' background. For example, Chapter 3 (Managing the Information Systems Project) can be skipped or quickly reviewed if students have completed a course on project management. Chapter 4 (Identifying and Selecting Systems Development Projects) can be skipped if the instructor wants to emphasize systems development once projects are identified or if there are fewer than 15 weeks available for the course. Chapters 8 (Structuring System Data Requirements) and 9 (Designing Databases) can be skipped or quickly scanned (as a refresher) if students have already had a thorough coverage of these topics in a previous database or data structures course. The sections on object orientation in Chapters 3, 7, and 8 can be skipped if faculty wish to avoid object-oriented topics. Finally, Chapter 14 (Maintaining Information Systems) can be skipped if these topics are beyond the scope of your course.

Because the material is presented within the flow of a systems development project, it is not recommended that you attempt to use the chapters out of sequence, with a few exceptions: Chapter 9 (Designing Databases) can be taught after Chapters 10 (Designing Forms and Reports) and 11 (Designing Inferfaces and Dialogues), but Chapters 10 and 11 should be taught in sequence.

### THE SUPPLEMENT PACKAGE: WWW.PEARSONHIGHERED.COM/HOFFER

A comprehensive and flexible technology support package is available to enhance the teaching and learning experience. All instructor supplements are available on the text website: www.pearsonhighered.com/hoffer.

### Instructor Resources

At the Instructor Resource Center, www.pearsonhighered.com/irc, instructors can easily register to gain access to a variety of instructor resources available with this text in downloadable format. If assistance is needed, our dedicated technical support team is ready to help with the media supplements that accompany this text. Visit http://247.pearsoned.com for answers to frequently asked questions and toll-free user support phone numbers.

The following supplements are available with this text:

- Instructor's Manual
- Test Bank
- TestGen® Computerized Test Bank
- PowerPoint Presentation

### ACKNOWLEDGMENTS

The authors have been blessed by considerable assistance from many people on all aspects of preparation of this text and its supplements. We are, of course, responsible for what eventually appears between the covers, but the insights, corrections, contributions, and prodding of others have greatly improved our manuscript. Over the years, dozens of people have reviewed the various editions of this textbook. Their contributions have stimulated us, frequently prompting us to include new topics and innovative pedagogy. We greatly appreciate the efforts of the many faculty and practicing systems analysts who have reviewed this text.

We extend a special note of thanks to Jeremy Alexander, who was instrumental in conceptualizing and writing the PVF WebStore feature that appears in Chapters 4 through 14. The addition of this feature has helped make those chapters more modern and innovative. We would also like to thank Jeff Jenkins, of Brigham Young University, for his help with the Visual Basic screenshots in the current edition.

We also wish to thank Atish Sinha of the University of Wisconsin–Milwaukee for writing the original version of some of the object-oriented analysis and design material. Dr. Sinha, who has been teaching this topic for several years to both undergraduates and MBA students, executed a challenging assignment with creativity and cooperation.

We are also indebted to our undergraduate and MBA students, who have given us many helpful comments as they worked with drafts of this text, and our thanks go to Fred McFadden (University of Colorado, Colorado Springs), Mary Prescott (University of South Florida), Ramesh Venkataraman (Indiana University), and Heikki Topi (Bentley University) for their assistance in coordinating this text with its companion book, *Modern Database Management*, also by Pearson Education.

Finally, we have been fortunate to work with a large number of creative and insightful people at Pearson, who have added much to the development, format, and production of this text. We have been thoroughly impressed with their commitment to this text and to the IS education market. These people include: Nicole Sam (Acquisitions Editor), Neeraj Bhalla (Senior Sponsoring Editor), Olivia Vignone (Editorial Assistant), Ilene Kahn (Project Manager). We would also like to thank George Jacobs and the crew at Integra Software Services, Inc.

The writing of this text has involved thousands of hours of time from the authors and from all of the people listed previously. Although our names will be visibly associated with this book, we know that much of the credit goes to the individuals and organizations listed here for any success it might achieve. It is important for the reader to recognize all the individuals and organizations that have been committed to the preparation and production of this book.

> Joseph S. Valacich, Tucson, Arizona Joey F. George, Ames, Iowa

PART ONE

# Foundations for Systems Development



Chapter 1 The Systems Development Environment

Chapter 2 The Origins of Software Chapter 3 Managing the Information Systems Project

## OVERVIEW

# Foundations for Systems Development

You are beginning a journey that will enable you to build on every aspect of your education and experience. Becoming a systems analyst is not a goal; it is a path to a rich and diverse career that will allow you to exercise and continue to develop a wide range of talents. We hope that this introductory part of the text helps open your mind to the opportunities of the systems analysis and design field and to the engaging nature of systems work.

Chapter 1 shows you what systems analysis and design is all about and how it has evolved over the past several decades. As businesses and systems have become more sophisticated and more complex, there has been an increasing emphasis on speed in systems analysis and design. Systems development began as an art, but most businesspeople soon realized this was not a tenable long-term solution to developing systems to support business processes. Systems development became more structured and more like engineering, and managers stressed the importance of planning, project management, and documentation. Now we are witnessing a reaction against excesses in all three of these areas, and the focus has shifted to agile development. The evolution of systems analysis and design and the current focus on agility are explained in Chapter 1. It is also important, however, that you remember that systems analysis and design exists within a multifaceted organizational context that involves other organizational members and external parties. Understanding systems development requires an understanding not only of each technique, tool, and method, but also of how these elements complement and support each other within an organizational setting.

As you read this book, you'll also discover that the systems analysis and design field is constantly adapting to new situations due to a strong commitment to constant improvement. Our goal in this book is to provide you with a mosaic of the skills needed to work effectively in any environment where you may find yourself, armed with the knowledge to determine the best practices for that situation and argue for them effectively.

Chapter 2 presents an introduction to the many sources from which software and software components can be obtained. Back when systems analysis and design was an art, all systems were written from scratch by inhouse experts. Businesses had little choice. Now there is little excuse for in-house development, so it becomes crucial that systems analysts understand the software industry and the many different sources of software. Chapter 2 provides an initial map of the software industry landscape and explains most of the many choices available to systems analysts.

Chapter 3 addresses a fundamental characteristic of life as a systems analyst: working within the framework of projects with constrained resources. All systemsrelated work demands attention to deadlines, working within budgets, and coordinating the work of various people. The very nature of the systems development life cycle (SDLC) implies a systematic approach to a project, which is a group of related activities leading to a final deliverable. Projects must be planned, started, executed, and completed. The planned work of the project must be represented so that all interested parties can review and understand it. In your job as a systems analyst, you will have to work within the schedule and other project plans, and thus it is important to understand the management process controlling your work.

Finally, Part I introduces the Petrie Electronics case. The Petrie case helps demonstrate how what you learn in each chapter might fit into a practical organizational situation. The case begins after Chapter 2; the remaining book chapters through Chapter 13 each have an associated case installment. The first section introduces the company and its existing information systems. This introduction provides insights into Petrie, which will help you understand the company more completely when we look at the requirements and design for new systems in later case sections. Chapter

# The Systems Development Environment

### Learning Objectives

After studying this chapter, you should be able to

- 1.1 define information systems analysis and design,
- **1.2** describe the information systems development life cycle (SDLC),
- **1.3** explain computer-aided software engineering (CASE) tools,
- **1.4** describe the Agile Methodologies and eXtreme Programming, and
- **1.5** explain object-oriented analysis and design and the Rational Unified Process (RUP).

# Introduction

**Information systems analysis and design** is a complex, challenging, and stimulating organizational process that a team of business and systems professionals uses to develop and maintain computer-based information systems. Although advances in information technology continually give us new capabilities, the analysis and design of information systems is driven from an organizational perspective. An organization might consist of a whole enterprise, specific departments, or individual work groups. Organizations can respond to and anticipate problems and opportunities through innovative use of information technology. Information systems analysis and design is therefore an organizational improvement process. Systems are built and rebuilt for organizational benefits. Benefits result from adding value during the process of creating, producing, and supporting the organization's products and services. Thus the analysis and design of information systems is based on your understanding of the organization's objectives, structure, and processes, as well as your knowledge of how to exploit information technology for advantage.

In the current business environment, the Internet, especially the World Wide Web, has been firmly integrated into an organization's way of doing business. Although you are probably most familiar with marketing done on the web and web-based retailing sites, such as eBay or Amazon.com, the overwhelming majority of business use of the web is business-to-business applications.

These applications run the gamut of everything businesses do, including transmitting orders and payments to suppliers, fulfilling orders and collecting payments from customers, maintaining business relationships, and establishing electronic marketplaces where businesses can shop online for the best deals on resources they need for assembling their products and services. Although the Internet seems to pervade business these days, it is important to remember that many of the key aspects of business—offering a product or service for sale, collecting payment, paying employees, maintaining supplier and client relationships-have not changed. Understanding the business and how it functions is still the key to successful systems development, even in the fast-paced, technologydriven environment that organizations find themselves in today.

Careers in information technology (IT) present a great opportunity for you to make a significant and visible impact on business. The demand for skilled information technology workers is growing. According to the US Bureau of Labor Statistics, the professional IT workforce will grow by more than 22 percent between 2010 and 2020 (Thibodeau, 2012). The fastest growth will come for software developers (32 percent) and database administrators (31 percent). One particular aspect of the information technology industry, cloud computing, created almost 14 million technology and related jobs between 2012 and 2015 (McDougall, 2012). Annual revenues from

## Information systems analysis and design

The complex organizational process whereby computer-based information systems are developed and maintained.

### **Application software**

Computer software designed to support organizational functions or processes.

cloud computing will be over \$1.1 trillion (USD) starting that year. And the growth will be global, with the number of cloud computing jobs in Brazil increasing by 186 percent, the number of jobs in China and India almost doubling, and growth in cloud-related jobs increasing by 66 percent in the United States. (See more about cloud computing in Chapter 2.) With the challenges and opportunities of dealing with rapid advances in technology, it is difficult to imagine a more exciting career choice than information technology, and systems analysis and design is a big part of the IT landscape. Furthermore, analyzing and designing information systems will give you the chance to understand organizations at a depth and breadth that might take many more years to accomplish in other careers.

An important (but not the only) result of systems analysis and design is **application software**, software designed to support a specific organizational function or process, such as inventory management, payroll, or market analysis. In addition to application software, the total information system includes the hardware and systems software on which the application software runs, documentation and training materials, the specific job roles associated with the overall system, controls, and the people who use the software along with their work methods. Although we will address all of these various dimensions of the overall system, we will emphasize application software development—your primary responsibility as a systems analyst.

In the early years of computing, analysis and design was considered an art. Now that the need for systems and software has become so great, people in industry and academia have developed work methods that make analysis and design a disciplined process. Our goal is to help you develop the knowledge and skills needed to understand and follow such software engineering processes. Central to software engineering processes (and to this book) are various methodologies, techniques, and tools that have been developed, tested, and widely used over the years to assist people like you during systems analysis and design.

Methodologies are comprehensive, multiple-step approaches to systems development that will guide your work and influence the quality of your final product the information system. A methodology adopted by an organization will be consistent with its general management style (e.g., an organization's orientation toward consensus management will influence its choice of systems development methodology). Most methodologies incorporate several development techniques.

Techniques are particular processes that you, as an analyst, will follow to help ensure that your work is well thought out, complete, and comprehensible to others on your project team. Techniques provide support for a wide range of tasks, including conducting thorough interviews to determine what your system should do, planning and managing the activities in a systems development project, diagramming the system's logic, and designing the reports your system will generate.

Tools are typically computer programs that make it easy to use and benefit from techniques and to faithfully follow the guidelines of the overall development methodology. To be effective, techniques and tools must both be consistent with an organization's systems development methodology. Techniques and tools must make it easy for systems developers to conduct the steps called for in the methodology. These three elements—methodologies, techniques, and tools—work together to form an organizational approach to systems analysis and design (see Figure 1-1).

Although many people in organizations are responsible for systems analysis and design, in most organizations the **systems analyst** has the primary responsibility. When you begin your career in systems development, you will most likely begin as a systems analyst or as a programmer with some systems analysis responsibilities. The primary role of a systems analyst is to study the problems and needs of an organization in order to determine how people, methods, and information technology can best be combined to bring about improvements in the organization. A systems analyst helps system users and other business managers define their requirements for new or enhanced information services. As such, a systems analyst is an agent of change and innovation.

#### Systems analyst

The organizational role most responsible for the analysis and design of information systems.



#### FIGURE 1-1

An organizational approach to systems analysis and design is driven by methodologies, techniques, and tools *Sources*: Top: Mitarart/Fotolia; Left: Lev/Fotolia; Right: PaulPaladin/Fotolia

5

In the rest of this chapter, we will examine the systems approach to analysis and design. You will learn how systems analysis and design has changed over the decades as computing has become more central to business. You will learn about the systems development life cycle, which provides the basic overall structure of the systems development process and of this book. This chapter ends with a discussion of some of the methodologies, techniques, and tools created to support the systems development process.

# A MODERN APPROACH TO SYSTEMS ANALYSIS AND DESIGN

The analysis and design of computer-based information systems began in the 1950s. Since then, the development environment has changed dramatically, driven by organizational needs as well as by rapid changes in the technological capabilities of computers. In the 1950s, development focused on the processes the software performed. Because computer power was a critical resource, efficiency of processing became the main goal. Computers were large, expensive, and not very reliable. Emphasis was placed on automating existing processes, such as purchasing or paying, often within single departments. All applications had to be developed in machine language or assembly language, and they had to be developed from scratch because there was no software industry. Because computers were so expensive, computer memory was also at a premium, so system developers conserved as much memory as possible for data storage.

The first procedural, or third-generation, computer programming languages did not become available until the beginning of the 1960s. Computers were still large and expensive, but the 1960s saw important breakthroughs in technology that enabled the development of smaller, faster, less expensive computers—minicomputers—and the beginnings of the software industry. Most organizations still developed their applications from scratch using their in-house development staff. Systems development was more an art than a science. This view of systems development began to change in the 1970s, however, as organizations started to realize how expensive it was to develop customized information systems for every application. Systems development came to be more disciplined as many people worked to make it more like engineering. Early database management systems, using hierarchical and network models, helped bring discipline to the storage and retrieval of data. The development of database management systems helped shift the focus of systems development from processes first to data first.

The 1980s were marked by major breakthroughs in computing in organizations, as microcomputers became key organizational tools. The software industry expanded greatly as more and more people began to write off-the-shelf software for microcomputers. Developers began to write more and more applications in fourth-generation languages, which, unlike procedural languages, instructed a computer on what to do instead of how to do it. Computer-aided software engineering (CASE) tools were developed to make systems developers' work easier and more consistent. As computers continued to get smaller, faster, and cheaper, and as the operating systems for computers moved away from line prompt interfaces to windows- and icon-based interfaces, organizations moved to applications with more graphics. Organizations developed less software in-house and bought relatively more from software vendors. The systems developer's job went through a transition from builder to integrator.

The systems development environment of the late 1990s focused on systems integration. Developers used visual programming environments, such as PowerBuilder or Visual Basic, to design the user interfaces for systems that run on client/server platforms. The database, which may be relational or object-oriented, and which may have been developed using software from firms such as Oracle, Microsoft, or Ingres, resided on the server. In many cases, the application logic resided on the same server. Alternatively, an organization may have decided to purchase its entire enterprise-wide system from companies such as SAP AG or Oracle. Enterprise-wide systems are large, complex systems that consist of a series of independent system modules. Developers assemble systems by choosing and implementing specific modules. Starting in the middle years of the 1990s, more and more systems development efforts focused on the Internet, especially the web.

Today there is continued focus on developing systems for the Internet and for firms' intranets and extranets. As happened with traditional systems, Internet developers now rely on computer-based tools to speed and simplify the development of web-based systems. Many CASE tools directly support web application development. More and more, systems implementation involves a three-tier design, with the database on one server, the application on a second server, and client logic located on user machines. Another important development is the move to wireless system components. Wireless devices can access web-based applications from almost anywhere. Finally, the trend continues toward assembling systems from programs and components purchased off the shelf. In many cases, organizations do not develop the application in-house. They don't even run the application in-house, choosing instead to use the application on a per-use basis by accessing it through the cloud.

### DEVELOPING INFORMATION SYSTEMS AND THE SYSTEMS DEVELOPMENT LIFE CYCLE

Most organizations find it beneficial to use a standard set of steps, called a **systems development methodology**, to develop and support their information systems. Like many processes, the development of information systems often follows a life cycle. For example, a commercial product follows a life cycle in that it is created, tested, and introduced to the market. Its sales increase, peak, and decline. Finally, the product is removed from the market and replaced by something else. The **systems development life cycle (SDLC)** is a common methodology for systems development in many organizations; it features several phases that mark the progress of the systems analysis and design effort. Every textbook author and information systems development organization uses a slightly different life-cycle model, with anywhere from 3 to almost 20 identifiable phases.

# Systems development methodology

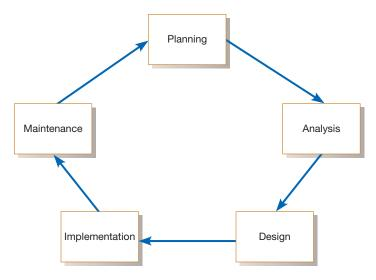
A standard process followed in an organization to conduct all the steps necessary to analyze, design, implement, and maintain information systems.

### Systems development life cycle (SDLC)

The traditional methodology used to develop, maintain, and replace information systems.

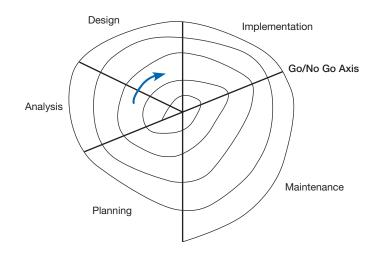
FIGURE 1-2

Systems development life cycle



The life cycle can be thought of as a circular process in which the end of the useful life of one system leads to the beginning of another project that will develop a new version or replace an existing system altogether (see Figure 1-2). At first glance, the life cycle appears to be a sequentially ordered set of phases, but it is not. The specific steps and their sequence are meant to be adapted as required for a project, consistent with management approaches. For example, in any given SDLC phase, the project can return to an earlier phase if necessary. Similarly, if a commercial product does not perform well just after its introduction, it may be temporarily removed from the market and improved before being reintroduced. In the SDLC, it is also possible to complete some activities in one phase in parallel with some activities of another phase. Sometimes the life cycle is iterative; that is, phases are repeated as required until an acceptable system is found. Some people consider the life cycle to be a spiral, in which we constantly cycle through the phases at different levels of detail (see Figure 1-3). However conceived, the systems development life cycle used in an organization is an orderly set of activities conducted and planned for each development project. The skills required of a systems analyst apply to all life-cycle models. Software is the most obvious end product of the life cycle; other essential outputs include documentation about the system and how it was developed, as well as training for users.

Every medium to large corporation and every custom software producer will have its own specific life cycle or systems development methodology in place





#### **FIGURE 1-4**

U.S. Department of Justice's systems development life cycle

(Source: Diagram based on http://www. justice.gov/archive/jmd/irm/lifecycle/ch1. htm#para1.2)

Top to bottom: haveseen/Shutterstock; Kruwt/Fotolia; Bedrin/Shutterstock; Pressmaster/Shutterstock; pilotl39/ Fotolia; Sozaijiten; Elnur/Fotolia; rtguest/Shutterstock; michaeljung/ Shutterstock; AleksaStudio/Shutterstock



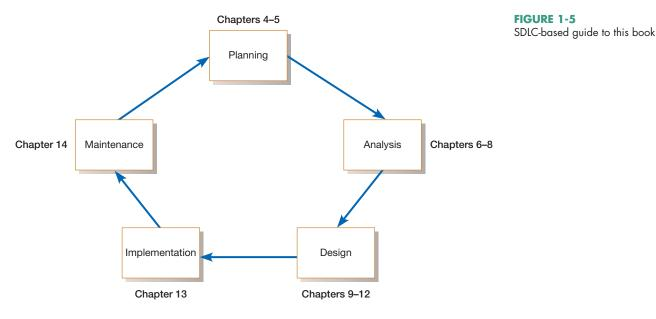
(see Figure 1-4). Even if a particular methodology does not look like a cycle, and Figure 1-4 does not, you will probably discover that many of the SDLC steps are performed and SDLC techniques and tools are used. Learning about systems analysis and design from the life-cycle approach will serve you well no matter which systems development methodology you use.

When you begin your first job, you will likely spend several weeks or months learning your organization's SDLC and its associated methodologies, techniques, and tools. In order to make this book as general as possible, we follow a rather generic life-cycle model, as described in more detail in Figure 1-5. Notice that our model is circular. We use this SDLC as one example of a methodology but, more important, as a way to arrange the topics of systems analysis and design. Thus, what you learn in this book, you can apply to almost any life cycle you might follow. As we describe this SDLC throughout the book, you will see that each phase has specific outcomes and deliverables that feed important information to other phases. At the end of each phase, a systems development project reaches a milestone and, as deliverables are produced, they are often reviewed by parties outside the project team. In the rest of this section, we provide a brief overview of each SDLC phase. At the end of the section, we summarize this discussion in a table that lists the main deliverables or outputs from each SDLC phase.

### Planning

The first phase of the SDLC in which an organization's total information system needs are identified, analyzed, prioritized, and arranged. The first phase in the SDLC is **planning**. In this phase, someone identifies the need for a new or enhanced system. In larger organizations, this recognition may be part of a corporate and systems planning process. Information needs of the organization as a whole are examined, and projects to meet these needs are proactively identified. The organization's information system needs may result from requests to deal with problems in current procedures, from the desire to perform additional

9



tasks, or from the realization that information technology could be used to capitalize on an existing opportunity. These needs can then be prioritized and translated into a plan for the information systems department, including a schedule for developing new major systems. In smaller organizations (as well as in large ones), determination of which systems to develop may be affected by ad hoc user requests submitted as the need for new or enhanced systems arises, as well as from a formalized information planning process. In either case, during project identification and selection, an organization determines whether resources should be devoted to the development or enhancement of each information system under consideration. The outcome of the project identification and selection process is a determination of which systems development projects should be undertaken by the organization, at least in terms of an initial study.

Two additional major activities are also performed during the planning phase: the formal, yet still preliminary, investigation of the system problem or opportunity at hand and the presentation of reasons why the system should or should not be developed by the organization. A critical step at this point is determining the scope of the proposed system. The project leader and initial team of systems analysts also produce a specific plan for the proposed project the team will follow using the remaining SDLC steps. This baseline project plan customizes the standardized SDLC and specifies the time and resources needed for its execution. The formal definition of a project is based on the likelihood that the organization's information systems department is able to develop a system that will solve the problem or exploit the opportunity and determine whether the costs of developing the system outweigh the benefits it could provide. The final presentation of the business case for proceeding with the subsequent project phases is usually made by the project leader and other team members to someone in management or to a special management committee with the job of deciding which projects the organization will undertake.

The second phase in the SDLC is **analysis**. During this phase, the analyst thoroughly studies the organization's current procedures and the information systems used to perform organizational tasks. Analysis has two subphases. The first is requirements determination. In this subphase, analysts work with users to determine what the users want from a proposed system. The requirements determination process usually involves a careful study of any current systems, manual and computerized, that might be replaced or enhanced as part of the project. In the second part of analysis, analysts study the requirements and structure them according to their

#### Analysis

The second phase of the SDLC in which system requirements are studied and structured.